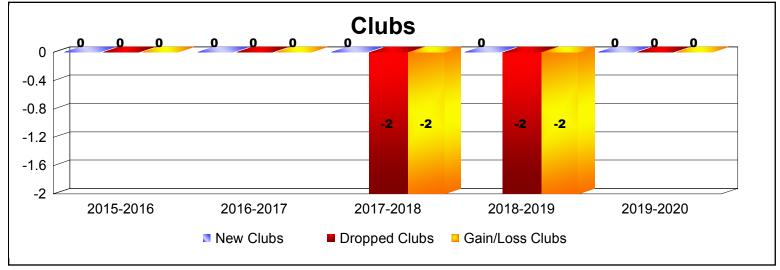
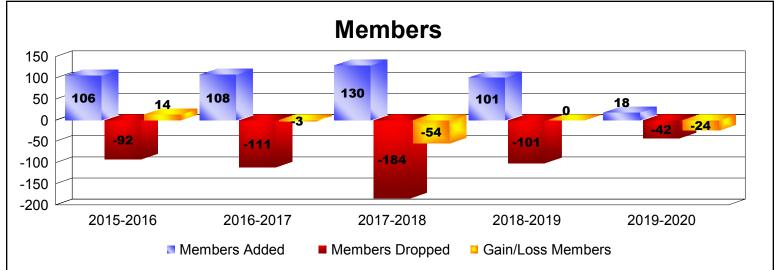
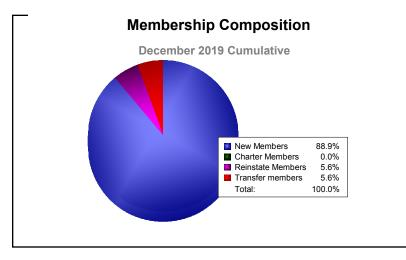
District 14 L

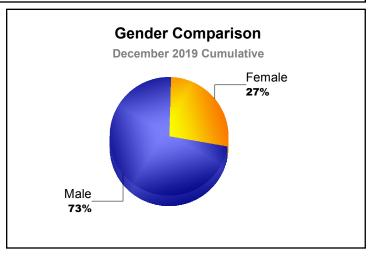
As of December 2019 Cumulative

Year	New Clubs	Dropped Clubs	Gain/ Loss Clubs	New Members	Charter Members	Reinstate Members	Transfer Members	Total Member Added	Total Members Dropped	Gain/ Loss Members
2015-2016	0	0	0	86	0	17	3	106	-92	14
2016-2017	0	0	0	101	0	5	2	108	-111	-3
2017-2018	0	-2	-2	112	1	5	12	130	-184	-54
2018-2019	0	-2	-2	95	0	2	4	101	-101	0
2019-2020	0	0	0	16	0	1	1	18	-42	-24
Average	0	-1	-1	82	0	6	4	93	-106	-13









MBR0065 Page 1 of 1 1/6/2020 4:35:28AM